



survey on **Challenges Adopting** LibreOffice in Chievra ressent (Barlan) Atorien mathematical dot com 106256007 at nccu dot edu dot tw

TIRANA | 26th Sept.





- 1.Research Motivation, and Research Questions.
- 2.Brief Literature Review and Questionnaire Structure
- 3.Statistical Results and Interpretations
- 4.Interesting Discoveries
- 5.May Franklin's conducts to mitigate gap works?
- 6.Conclusions and Suggestions
- 7.Acknowledgment



Research Background

- Few empirical studies about this issue is conducted in Taiwan, and knowledge of this issue is fragmented.
- Knowing end-users' subjective feeling about the software is important step promoting LibreOffice and ODF policy.

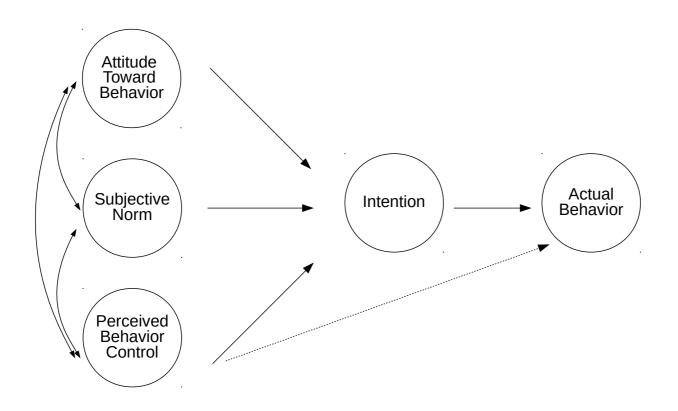


Main Research Questions

- How was the adoption progress in Taiwan government.
- How and would civil-servants' feeling or behavior vary in different attributions, such as age, IT experience., etc?
- How to improve our promotion of LibreOffice effectively in Taiwanese context?



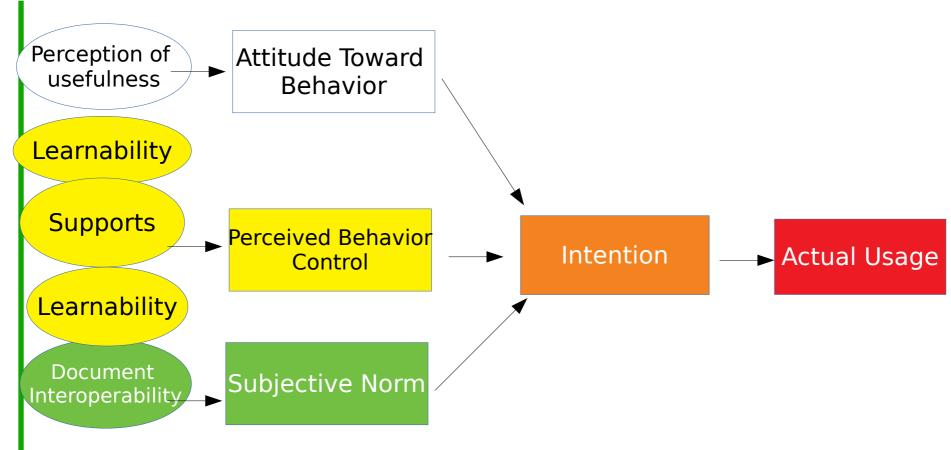
Brief Literature Review



Ajzen's (1991:182) Theory of Planned Behavior



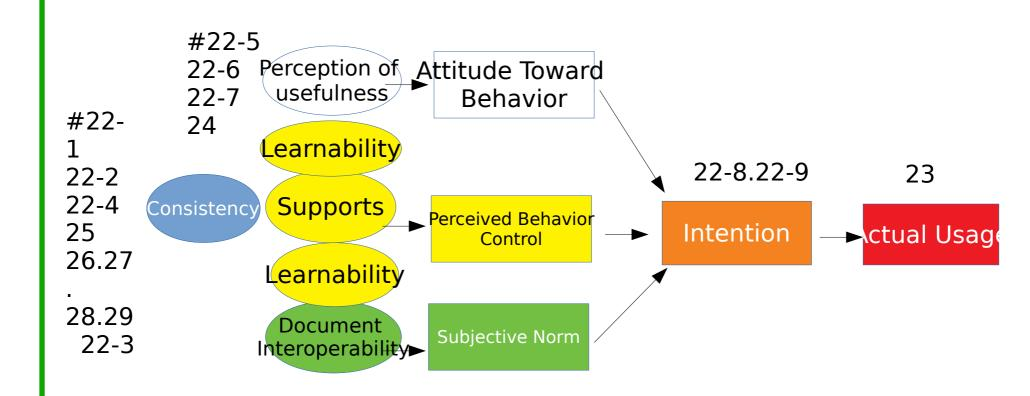
Brief framework of Questionnaire



The main concept and components of the questionnaire are referenced to these articles: Brooke (1996); Chin, Diehl, & Norman (1988); Ko (2005); Nielsen (1995); Nielsen (2012); Raza et al. (2012); Sutor (2008); Taylor & Todd (1995).



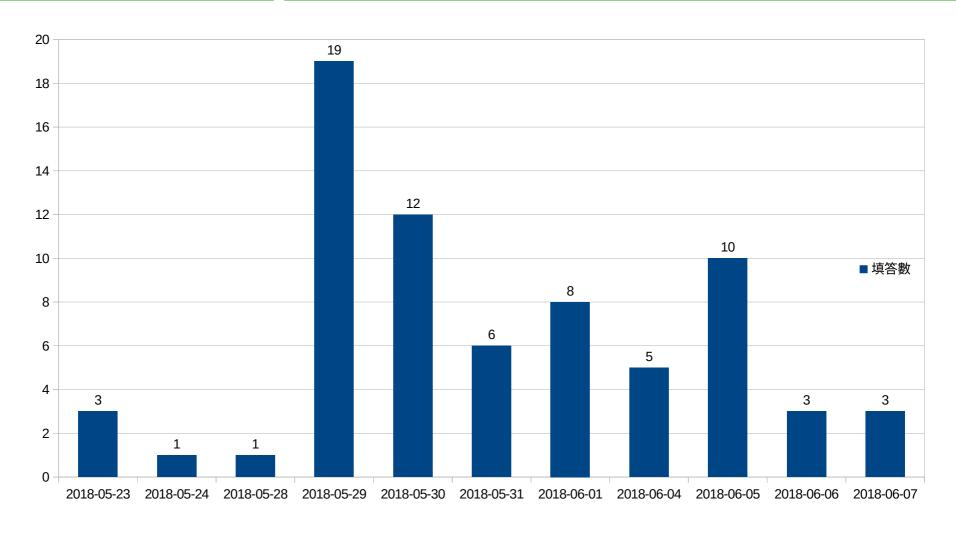
Questionnaire structure



The main concept and components of the questionnaire are referenced to these articles: Brooke (1996); Chin, Diehl, & Norman (1988); Ko (2005); Nielsen (1995); Nielsen (2012); Raza et al. (2012); Sutor (2008); Taylor & Todd (1995).



Responds base on the time-lapse



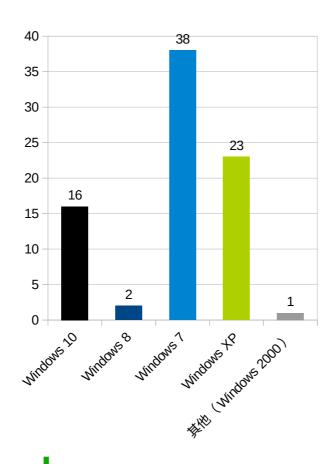


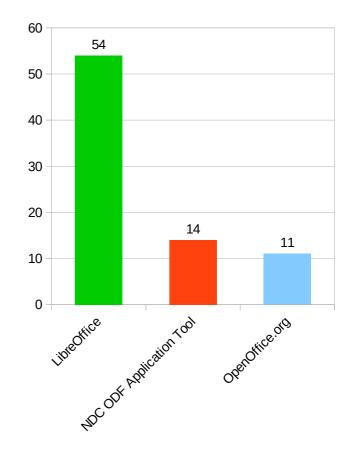


- 1. Most are street-level servants in a local government.
- 2. Most people are aged in 30-50 yrs old.
- 3. Medium-highly dependence on computer. (6-9 hours)





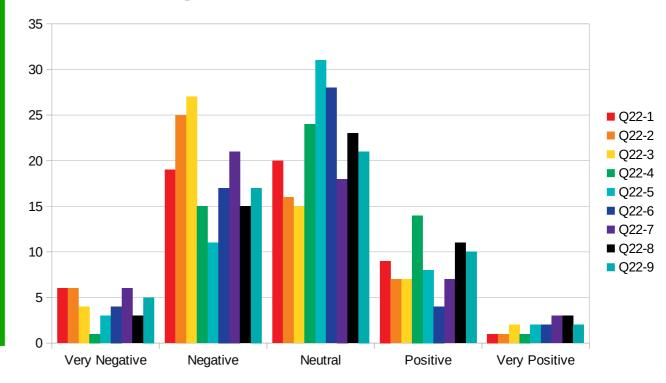








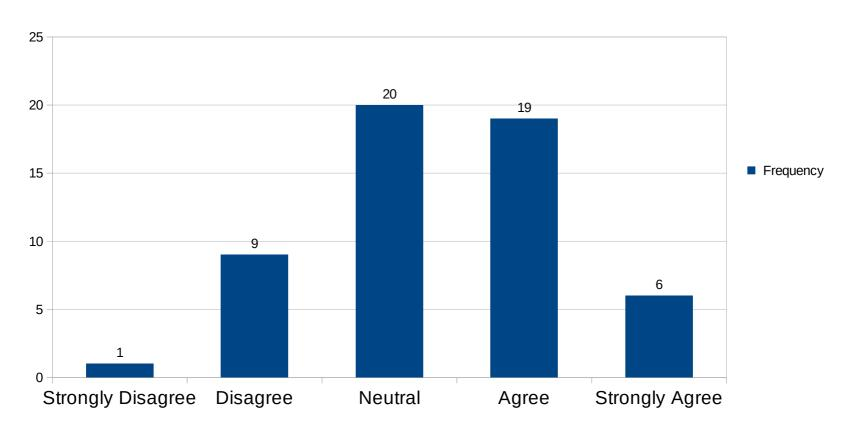
 Respondents show mostly neutral but tend to negative attitude.





In details (but not exhausted)

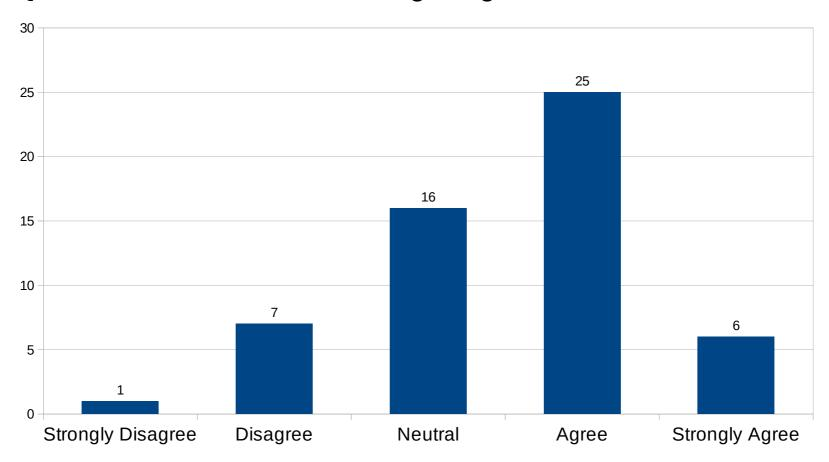
Q22-1 I found there are too many difference in the way using LibreOffice and Microsoft Office.







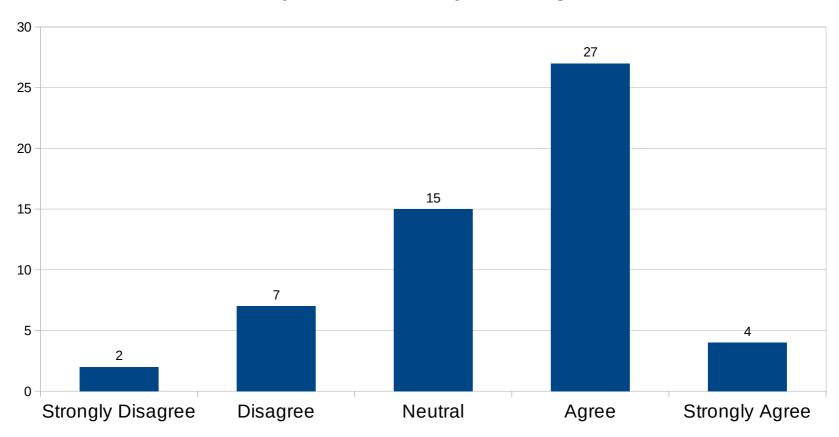
Q22-2 It takes me a lot of time getting familiar with LibreOffice.







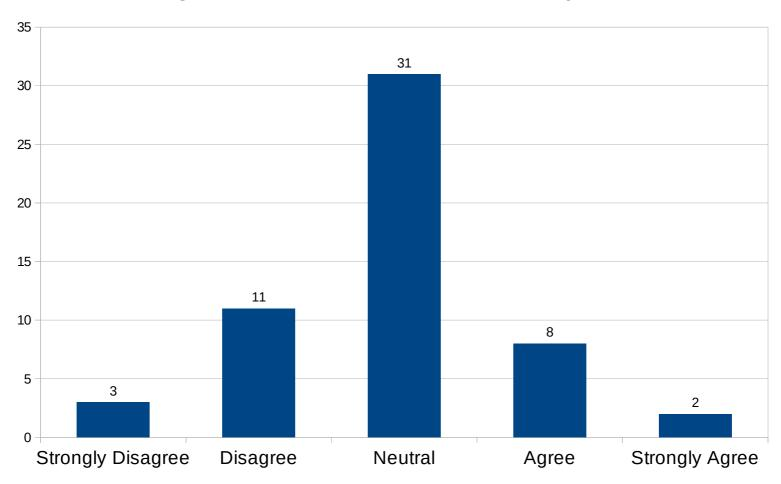
Q22-3 If I save and share files as ODF, It is hard to cooperate with my colleague.







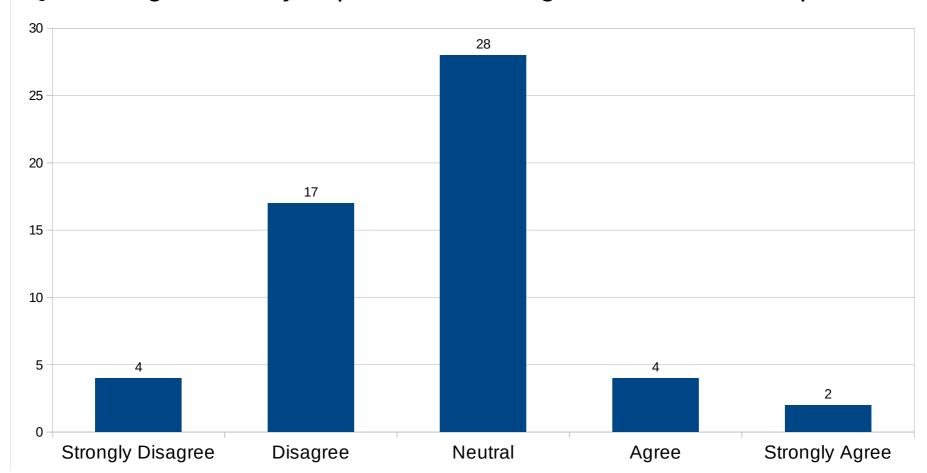
Q22-5 In general, LibreOffice could fit my work need.







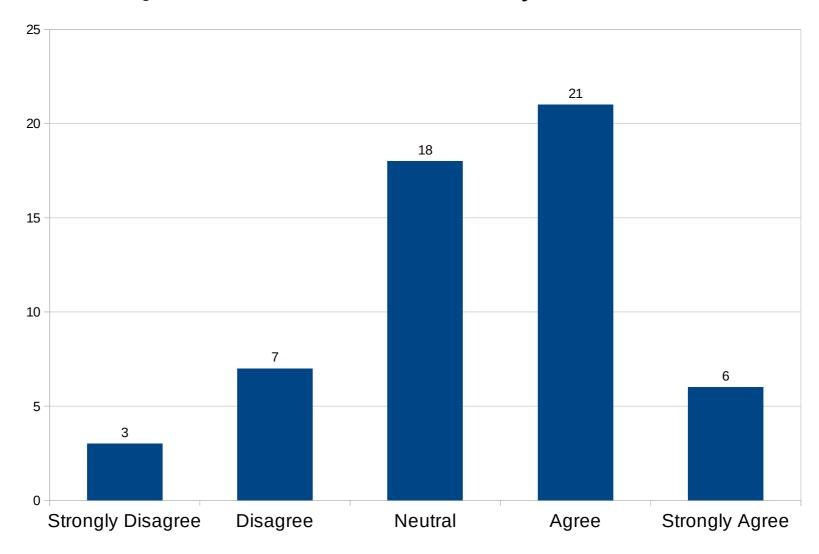
Q22-6 In general, my experience working with LibreOffice is pleasant.







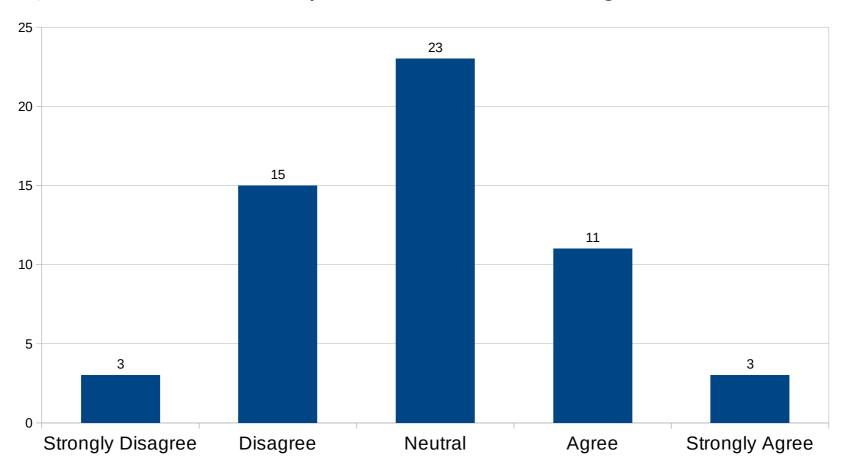
Q22-7 I think LibreOffice is very hard to use.







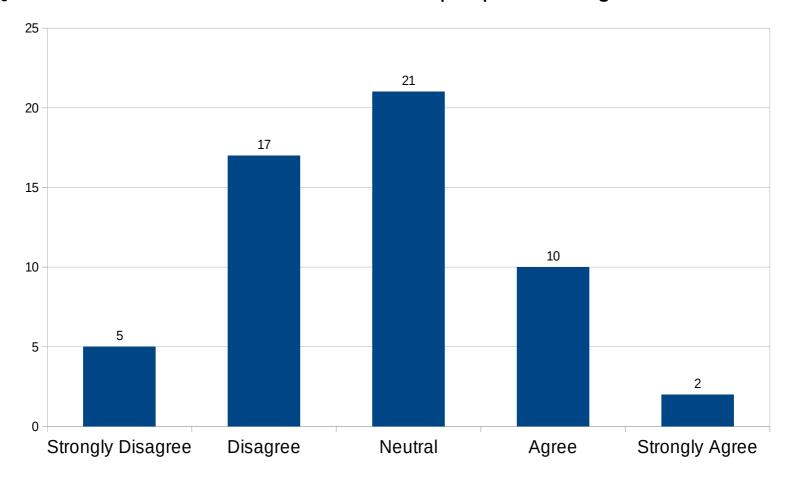
Q22-8 I would like to spend more time working with LibreOffice







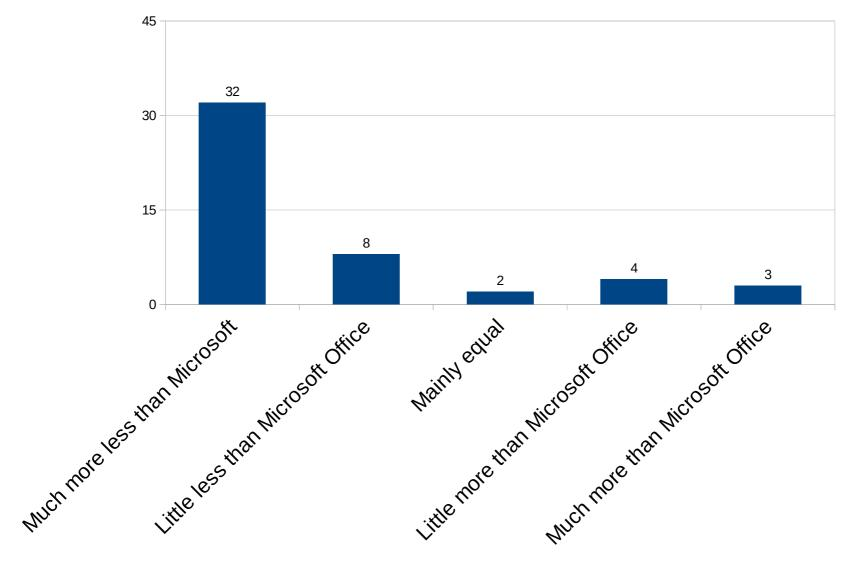
Q22-9 I would like to recommend other people working with LibreOffice.







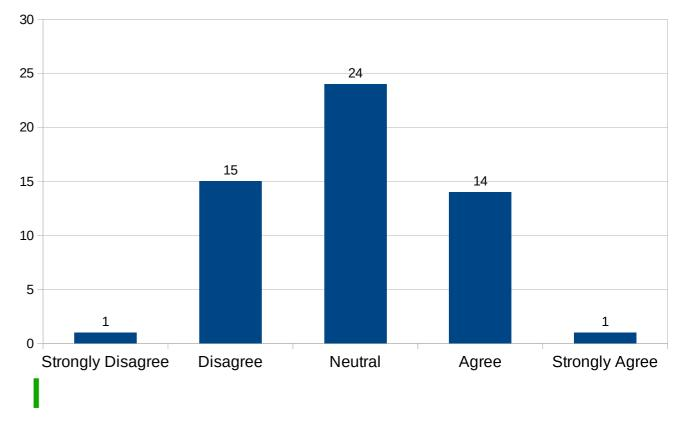
Frequency of responds of Q23







Q22-4 My affiliation could help me if I have trouble using LibreOffice.





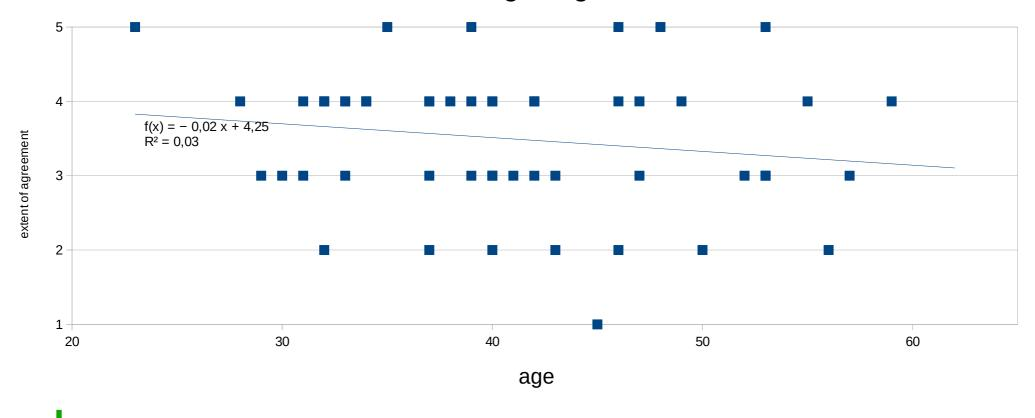
Read the !@#\$ manual?

	Rank 1	Rank 2
Asking my colleagues and IT supervisors.	23	<u>15</u>
Reading the (online) manual of this software.	8	4
Search for similar cases on the Internet.	<u>14</u>	<u>20</u>
Asking questions on the online communities.	7	6
Watching tutorial videos on the Internet, such as YouTube.	3	10



Is the stereotype of age diff. is true?

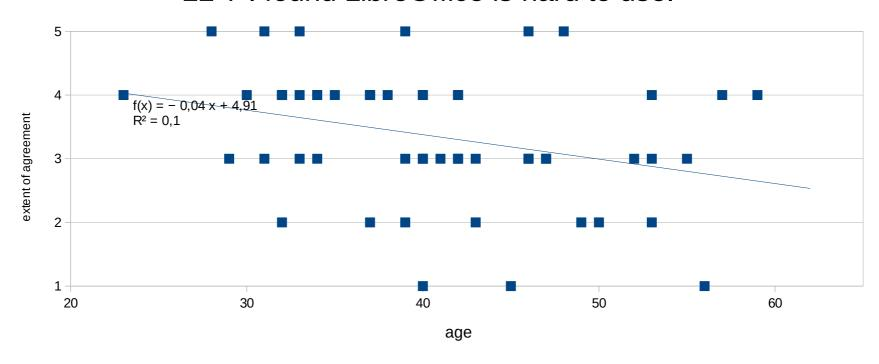
22-2 It takes me a lot of time getting familiar with LibreOffice.





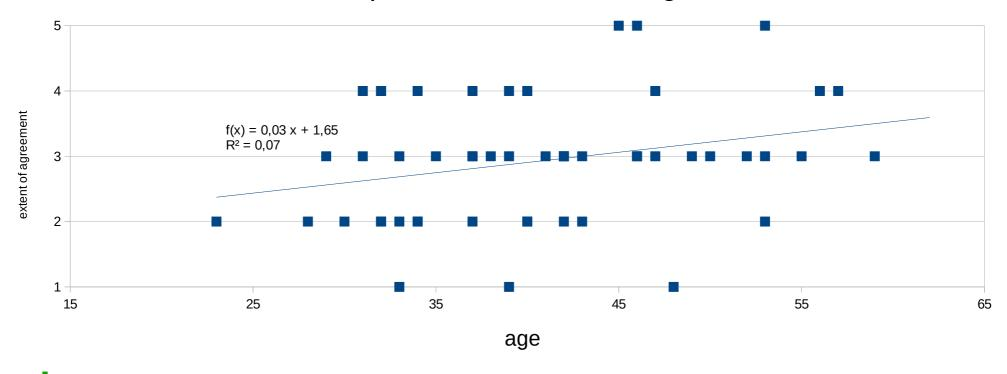


22-7 I found LibreOffice is hard to use.**





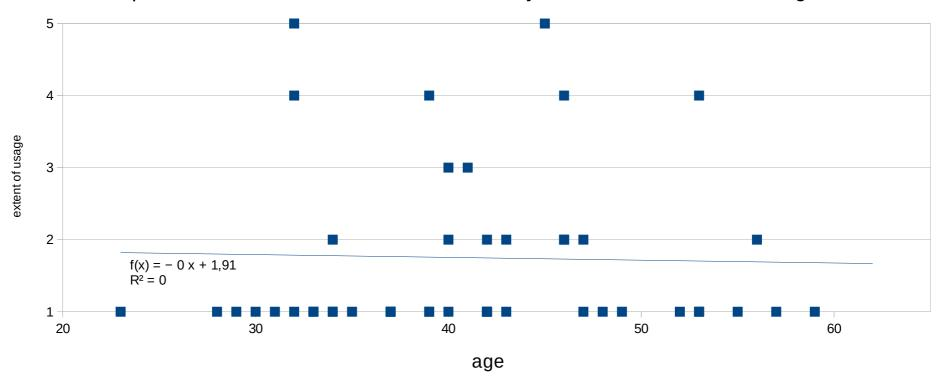
22-8 I would like to spend more time working with LibreOffice.







23 Compared to Microsoft Office, how much time you work with LibreOffice in general?







- Even though in statistical perspective, age is not absolutely influential factor (due to low R square), it is interesting findings in measuring bureaucrats' feeling or behavior in quantitative method.
- However more further research should be conducted, reliability and validity should be concerned also.





- May Franklin's conduct of helping migration works in Taiwanese Context?
- I compared several groupings in different occasions with simple statistical methods in the following slides.





	Know the policy?	Sampl es	Mean	Differ ence
22-6 In general, my experience working with LibreOffice is pleasant.	no	9	2.22	0.56**
	yes	46	2.78	
22-9 I would like to recommend other people working with LibreOffice.	no	9	2.33	0.52*
	yes	46	2.85	
23 Compared to Microsoft Office, how much time you work with LibreOffice in general?	no	7	1.86	-0.15
	yes	42	1.71	





	Attended the orientation?	Sample s	Mean	Differe nce
22-6 In general, my experience working with LibreOffice is pleasant.	no	18	2.83	-0.12
	yes	28	2.75	
22-8 I would like to spend more time working with LibreOffice.	no	18	2.89	0.04
	yes	28	2.93	
22-9 I would like to recommend other people working with LibreOffice. Compared to Microsoft Office, how much time you work with LibreOffice in general?	no	18	2.56	0.48*
	yes	28	3.04	
23 Compared to Microsoft Office, how much time you work with LibreOffice in general?	no	18	1.67	0.08
	yes	24	1.75	





	Taken the training course?	N	mean	Difference (y-n)
22-2 It takes me a lot of time getting familiar with LibreOffice.	No	23	3.91	-0.69***
	Yes	32	3.22	
22-6 In general, my experience working with LibreOffice is pleasant.	No	23	2.43	0.45**
	Yes	32	2.88	
22-7 I think LibreOffice is very hard to use.	No	23	3.87	-0.87***
	Yes	32	3.00	
22-8 I would like to spend more time working with LibreOffice.	No	23	2.78	0.25
	Yes	32	3.03	
22-9 I would like to recommend other people working with LibreOffice.	No	23	2.26	0.87***
	Yes	32	3.13	
23 Compared to Microsoft Office, how much time you work with LibreOffice in general?	No	21	1.57	0.29
	Yes	28	1.86	





Conclusions and Suggestions

- Well training system and documentation is crucial, improving user-experience and user-interface should be in priority.
- Usability test on Windows may be more deployed.
- Mitigating the UX gap between proprietary software and LibreOffice should be another concern.



(a) Acknowledgment

- Dr. Dong and Dr. Hsiao, faculty in my academic dept for professional conduction.
- Franklin Weng for helping me deliver questionnaire and sharing us his exp.
- Overall, I take the full responsibility for the wording and content of this article, and (potential) mistakes in this presentation.



Appendix: References

Ajzen, I. (1991). The theory of planned behavior. *Organizational Behavior and Human Decision Processes*, 50(2), 179–211.

Ajzen, I., & Fishbein, M. (1975). *Belief, attitude, intention, and behavior: an introduction to theory and research*. Reading, Mass.: Reading, Mass.: Addison-Wesley Pub.

Andreasen, M. S., Nielsen, H. V., Schrøder, S. O., & Stage, J. (2006). Usability in Open Source Software Development: Opinions and Practice. *Information Technology and Control*, 35(2), 303–312.

Brooke, J. (1996). SUS-A quick and dirty usability scale. *Usability Evaluation in Industry*, 189(194), 4–7.

Buschmann, F. (2011). Unusable software is useless, part 1.(The Pragmatic Architect) (software usability)(Column). *IEEE SOFTWARE*, 28(1), 92. doi:10.1145/57167.57203

Chin, J. P., Diehl, V. A., & Norman, K. L. (1988). Development of an instrument measuring user satisfaction of the human-computer interface (pp. 213–218). Presented at the Proceedings of the SIGCHI conference on Human factors in computing systems, ACM.





- Chrusch, M. (2000). The whiteboard: seven great myths of usability. *Interactions*, 7, 13–16. doi:10.1145/345242.345251
- Davis, F. D. (1989). Perceived Usefulness, Perceived Ease of Use, and User Acceptance of Information Technology. MIS Quarterly, 13(3), 319–340. doi:10.2307/249008
- Feller, J., & Fitzgerald, B. (2000). A framework analysis of the open source software development paradigm (pp. 58-69). Presented at the Proceedings of the twenty first international conference on Information systems, Association for Information Systems.
- Fred D. Davis, Richard P. Bagozzi, & Paul R. Warshaw. (1989). User Acceptance of Computer Technology: A Comparison of Two Theoretical Models. *Management Science*, 35(8), 982–1003. doi:10.1287/mnsc.35.8.982
- Ko P. S. (2005). Study of the town office workers' using free software. Executive Master of Public Affairs, Tunghai University, Taichung.
- Lin T.-C., Sun P.-C., & J.-C. Hsu. (2000). The Determinants of Information System Resistance Behavior: An Empirical Study Based on Theory of Planned Behavior. 資訊管理研究, 2(2), 1–26. doi:10.6188/JEB.2000.2(2).01





- Mayer, C. E. (2002, May 26). Why Won't We Read the Manual? Retrieved September 3, 2018, from https://www.washingtonpost.com/archive/business/2002/05/26/why-wont-we-read-the-manual/b7f08098-1d08-4d67-9e3e-8f3814f4d90a/
- National Development Council. (2015, September 11). National Development Council [Website]. Retrieved April 20, 2018, from https://www.ndc.gov.tw/en/News_Content.aspx? n=0E2DCBAA6CB72F12&sms=B079565EECDD8520&s=33EF0883B8 1062FF
- Nichols, D. M., & Twidale, M. (2006). Usability processes in open source projects. *Software Process Improvement and Practice*, 11(2). doi:10.1002/spip.256
- Nielsen, J. (1995, January 1). 10 Heuristics for User Interface Design: Article by Jakob Nielsen. Retrieved August 31, 2018, from https://www.nngroup.com/articles/ten-usability-heuristics/





- Nielsen, J. (2012, January 4). Usability 101: Introduction to Usability. Retrieved May 5, 2018, from https://www.nngroup.com/articles/usability-101-introduction-to-usability/
- Novick, D. G., & Ward, K. (2006). Why don't people read the manual? In *Proceedings of the 24th annual conference on Design of communication - SIGDOC '06* (pp. 11–18). Myrtle Beach, SC, USA: ACM Press. doi:10.1145/1166324.1166329
- Raymond, E. (1999). The cathedral and the bazaar. Knowledge, Technology & Policy, 12(3), 23-49. doi:10.1007/s12130-999-1026-0
- Raza, A., Capretz, L. F., & Ahmed, F. (2012). Users' perception of open source usability: an empirical study. *Engineering with Computers*, 28(2), 109–121. doi:10.1007/s00366-011-0222-1





- Sutor, B. (2008, December 16). Compatibility, interoperability, and interchangeability. Retrieved September 4, 2018, from http://www.sutor.com/newsite/blog-open/2008/ 12/16/compatibility-interoperability-andinterchangeability/
- Taylor, S., & Todd, P. A. (1995). Understanding Information Technology Usage: A Test of Competing Models. *Information Systems Research*, 6(2), 144– 176. doi:10.1287/isre.6.2.144

