



## LibreOffice New Help

Olivier Hallot Olivier.hallot@libreoffice.org

TIRANA | 27 September 2018



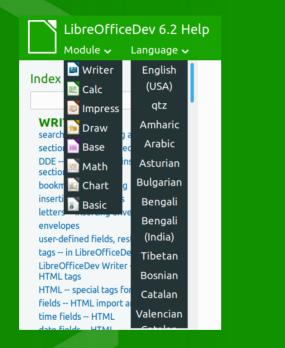
# LibreOffice New Help



## Help pages

- CSS+JS+XSLT demo
  - Debug
  - CSS (icons, layout)
  - JS (copy, search index)







#### CSS-only selectors for Module, Language and Contents





=INDIRECT(A1) equals 100 if A1 contains C 100.

=SUM(INDIRECT("a1:" & ADDRESS(1;3))) to

## CSS-only tooltip on hover + Javascript to copy example to clipboard

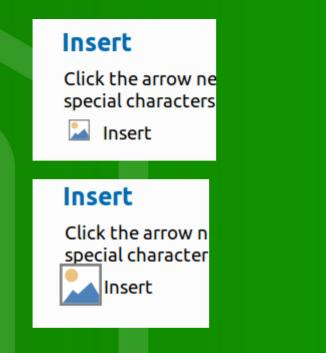
#### Index 🔎

#### WRITER

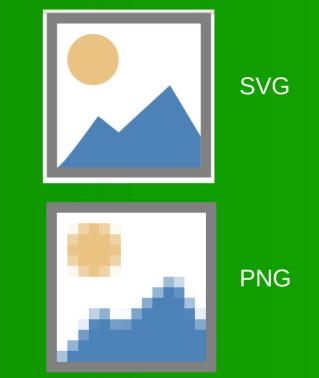
searching -- repeating a search sections -- inserting sections by DDE DDE -- command for inserting sections bookmarks -- inserting inserting -- envelopes letters -- inserting envelopes envelopes user-defined fields, restriction tags -- in LibreOfficeDev Writer

#### Javascript-only search for keywords + Pagination of results





#### CSS-only icon enlargement on hover



SVG icons improves quality in Help pages



#### Welcome to the LibreOfficeDev Calc Help



How to Work With LibreOfficeDev Calc

Video and audio are now possible in help pages (online version) Pivot charts track the changes in th and data range accordingly.

#### Open file with example:



Related Topics Creating Pivot Charts Editing Pivot Charts

Collateral files are example files that illustrates the concept of the feature or "do by example".



# A global search for local/offline Today we have Google temporarily Target candidate: Elastic Search (online)



## More screenshots in help pages

## With I10n support

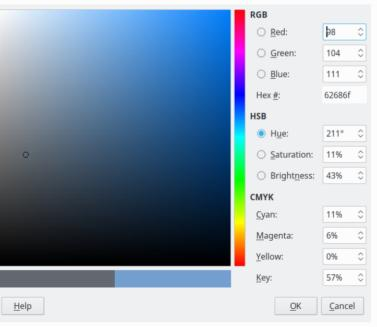
gradient chart of the Pick a Color dialog.

To access this command...

Choose Format - Area - Area, press the Color button and click the Pick button.

🕭 Press the Color Dialog button in the Illumination tab of the 3D Effects dialog.

#### The Pick a Color Window



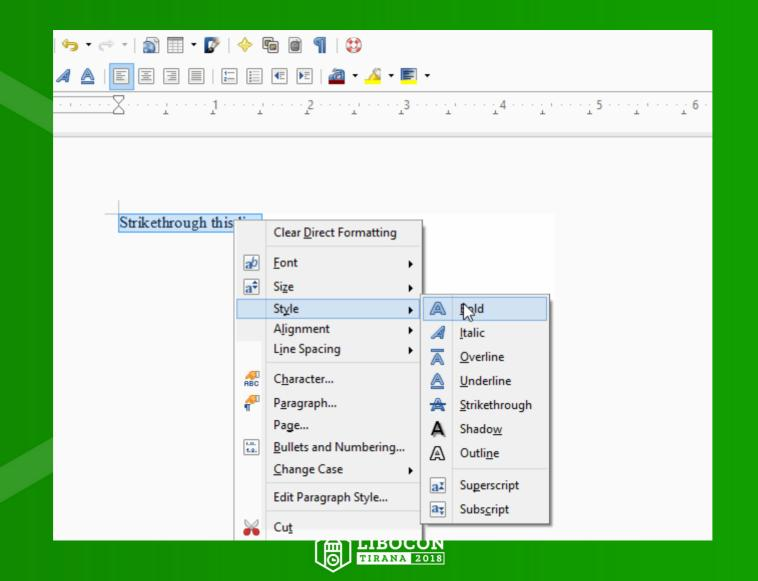


## More collateral files

### • With I10n support







## Accessibility

#### • Example (W3C):

- "(ARIA6) provide a label for objects that can be read by assistive technology. The aria-label attribute provides the text label for an object, such as a button. When a screen reader encounters the object, the aria-label text is read so that the user will know what it is."
- Will demand for a in-depth review of Help pages
- Can be carried by volunteers under TDF coordination
- Very small development to implement with web technology in our New Help



## Thank You.



All text and image content in this document is licensed under the Creative Commons Attribution-Share Alike 4.0 License (unless otherwise specified). "LibreOffice" and "The Document Foundation" are registered trademarks. Their respective logos and icons are subject to international copyright laws. The use of these thereof is subject to trademark policy.

